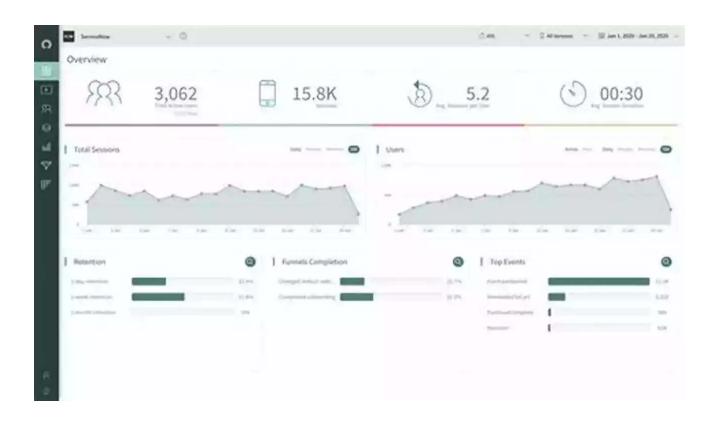
The Ultimate Guide to Practical Web Analytics for an Enhanced User Experience


Web analytics play a crucial role in determining the success of a website. By tracking and analyzing user behavior, web analytics provide valuable insights that can improve the overall user experience (UX).



Understanding Web Analytics

Web analytics involves the measurement, collection, analysis, and reporting of web data to understand and optimize website usage. It empowers website owners and UX designers to make data-driven decisions, enhance user experience, and achieve specific business goals.

Practical Web Analytics for User Experience: How Analytics Can Help You Understand Your Users



by Michael Beasley(1st Edition, Kindle Edition)

★★★★ 4.4 out of 5

Language : English

File size : 4036 KB

Text-to-Speech : Enabled

Enhanced typesetting: Enabled

Print length : 252 pages

Screen Reader : Supported



While there are numerous web analytics tools available, Google Analytics remains the most popular and widely used. It offers an array of features to track website traffic, user behavior, and conversions.

Key Metrics to Measure UX

Before delving into web analytics, it's crucial to identify the key metrics that impact user experience. Here are some important metrics to consider:

1. Bounce Rate

The bounce rate represents the percentage of users who leave a website without engaging beyond the landing page. A high bounce rate indicates a poor user experience and may mean that the website fails to capture visitors' attention or meet their expectations. By analyzing the bounce rate, you can identify areas where visitors might encounter issues, such as slow loading times or irrelevant content.



2. Average Session Duration

This metric measures how much time users spend on your website. A longer average session duration generally suggests that users find the content valuable and engaging. On the other hand, a short duration might indicate that visitors are not finding what they need, resulting in a higher bounce rate. Analyzing this metric can help you identify areas for improvement and create more engaging content.

3. Conversion Rate

The conversion rate measures the percentage of visitors who take a desired action on your website, such as making a purchase, subscribing to a newsletter, or filling out a contact form. A higher conversion rate indicates a positive user experience and effective conversion funnel. By analyzing conversion rates, you can identify issues or friction points in the user journey and optimize your website to increase conversions.



4. Click-Through Rate (CTR)

CTR indicates the percentage of users who click on a specific element or button on your website, such as a call-to-action (CTA) button or a product link. A higher CTR suggests that users find the content engaging and relevant, resulting in increased click-throughs. CTR is essential in determining the effectiveness of your CTAs and identifying areas for improvement in your website's navigation and layout.

Using Web Analytics to Enhance UX

Now that you understand the key metrics, it's time to leverage web analytics to enhance user experience. Here are some practical strategies:

1. User Flow Analysis

User flow analysis allows you to visualize the path users take on your website, from their entry point to their exit point. By understanding the user flow, you can identify drop-off points and areas where users may encounter difficulties. This

insight enables you to optimize the user journey by improving navigation, minimizing distractions, and enhancing content relevance.

2. A/B Testing


A/B testing involves creating multiple versions of a webpage and testing them simultaneously to determine which performs better. By testing different variations of your website, such as layout, color scheme, or call-to-action placement, you can identify the design elements that deliver the best user experience. A/B testing helps you make data-backed decisions and optimize your website for maximum user engagement.

3. Heatmaps and Scroll Maps

Heatmaps visually represent user interactions by highlighting the areas of a webpage where users click the most. By analyzing heatmaps, you can identify the elements that attract the most attention and optimize your website accordingly. Scroll maps, on the other hand, show how far users scroll down a webpage, enabling you to determine if users are engaging with key content sections or if they lose interest as they scroll. This insight helps you optimize content placement and keep users engaged throughout their visit.

Web analytics plays a pivotal role in improving user experience and enhancing the overall performance of a website. By tracking key metrics and leveraging data-driven insights, website owners and UX designers can identify areas for improvement and make informed decisions to optimize the user journey. With the right tools and strategies, practical web analytics can lead to a website that delights users and achieves business goals.

Practical Web Analytics for User Experience: How Analytics Can Help You Understand Your Users



by Michael Beasley(1st Edition, Kindle Edition)

★★★★ 4.4 out of 5

Language : English

File size : 4036 KB

Text-to-Speech : Enabled

Enhanced typesetting: Enabled


Print length : 252 pages

Screen Reader : Supported



Practical Web Analytics for User Experience teaches you how to use web analytics to help answer the complicated questions facing UX professionals. Within this book, you'll find a quantitative approach for measuring a website's effectiveness and the methods for posing and answering specific questions about how users navigate a website. The book is organized according to the concerns UX practitioners face. Chapters are devoted to traffic, clickpath, and content use analysis, measuring the effectiveness of design changes, including A/B testing, building user profiles based on search habits, supporting usability test findings with reporting, and more. This is the must-have resource you need to start capitalizing on web analytics and analyze websites effectively.

- Discover concrete information on how web analytics data support user research and user-centered design
- Learn how to frame questions in a way that lets you navigate through massive amounts of data to get the answer you need
- Learn how to gather information for personas, verify behavior found in usability testing, support heuristic evaluation with data, analyze keyword data, and understand how to communicate these findings with business stakeholders



Wellington's Incredible Military and Political Journey: A Legacy That Resonates

When it comes to military and political history, few figures have left a mark as profound and influential as Arthur Wellesley, Duke of Wellington. Born on May 1, 1769, in...




10 Mind-Blowing Events That Take Place In Space

Welcome to the fascinating world of outer space, where unimaginable events unfold and capture our wildest imagination. From breathtaking supernovas to...



The Astonishing Beauty of Lanes Alexandra Kui: Exploring the Enigmatic World of an Extraordinary Artist

When it comes to capturing the essence of beauty and emotion through art, few artists can match the extraordinary talent of Lanes Alexandra Kui. With her unique style,...



Unlock the Secrets of Riding with a Twist Of The Wrist

Are you a motorcycle enthusiast? Do you dream of being able to ride with skill, precision, and confidence? Look no further, as we are about to reveal the key...




The Ultimate Guide to An Epic Adventure: Our Enchanting Journey to the Jubilee

Are you ready for a truly mesmerizing and unforgettable experience? Join us on a journey like no other as we take you through our thrilling trip to the Jubilee, an...



The Last Great Revolution: A Transformation That Shaped the Future

Throughout history, numerous revolutions have rocked the world, altering the course of societies and leaving an indelible mark on humanity. From the American Revolution to the...



The Cinder Eyed Cats: Uncovering the Mysteries of Eric Rohmann's Enchanting World

Have you ever come across a book that takes you on a magical journey, leaving you spellbound with its captivating illustrations and intriguing storyline? Well, look no...





DIGBAN DANIEL OKETA

Discover the Ultimate Spiritual Solution to Human Degeneration and Renew the World from Evil!

In today's fast-paced, modern world, it seems that human degeneration and the presence of evil continue to spread, wreaking havoc on our mental, emotional, and...